




Bellevue Downtown Park & Inspiration Playground

Bellevue Downtown Park

Completion of circular water canal with tree lined gravel promenade and water features, water quality facility, terraced seating and event space with stage plaza, raised intersection, additional roadwork/crosswalks, stairways and accessible paths, retention pond, grand entry with 3 tier water feature, 2 parking lots (199 spaces), 200k new landscaping, irrigation, walkway lighting, sidewalks, bike pathway. Renovated 10 acres of a 20 acre park. Removed 100+ large trees. 25k CY of onsite cut/fill and 28k tons of imported rock, storm and sewer including 60" steel and 36" concrete pipe, 3400 CY of concrete, set significant water quality structures – the base of the largest structure weighed 72k lbs, revised park lighting including 1000 fixtures.

Owner: City of Bellevue. Designers: MacLeod Reckord



Bellevue Downtown Park & Inspiration Playground

Inspiration Playground

1.5 acre universally accessible playground with giant vine-shaped gunite climbing walls, gardens, self-illuminated ground and tree sculpture, music stations, younger and older children's play areas with soft surfacing, decorative fencing, 5 sheltered seating areas, large retaining walls, railings, benches, game tables, walkways with decorative concrete, interactive water play area with sculpture waterfall, water table art, lithocrete and bominite surfacing, sandblasted painted seating areas, decorative donor fence, mechanical room, walkway lighting, landscaping.

Owner: City of Bellevue Designers: Design Concepts

